### Access new, personalized insights into your business with **Fannie Mae Connect™**



#### Fannie Mae Connect<sup>™</sup> dashboard Unlock personalized insights

We analyze and automate your performance data to provide better insights and greater transparency into your business.

#### Find new opportunities



**Pricing & Execution** 

Loan Servicing

Technology Usage

# Compare progress and act on insights at the loan level

Use your organization's current and historical data to identify and access:



Detailed, actionable, dynamic insights



Potential process improvements

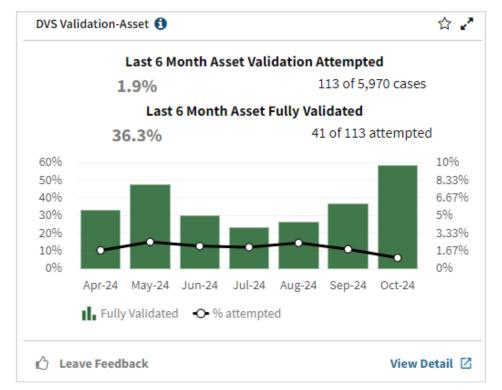


Interactive analyses of performance data

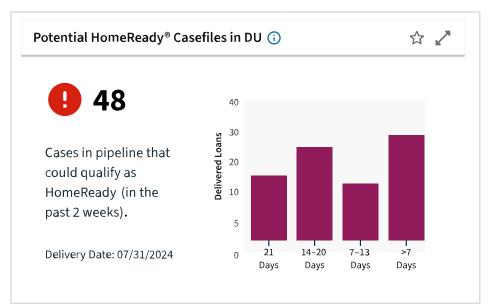


# Powerful new ways to analyze your data

Identify opportunities to consider positive rent payments with verification of assets (VOA)

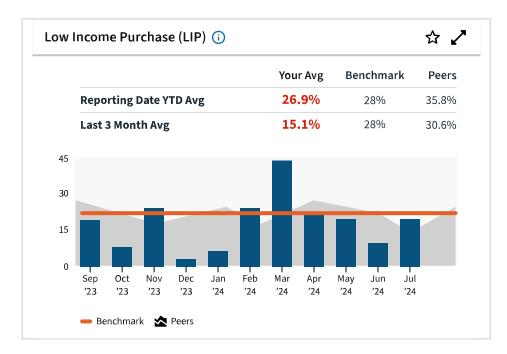


#### Don't miss out on loan-level price adjustment (LLPA) savings

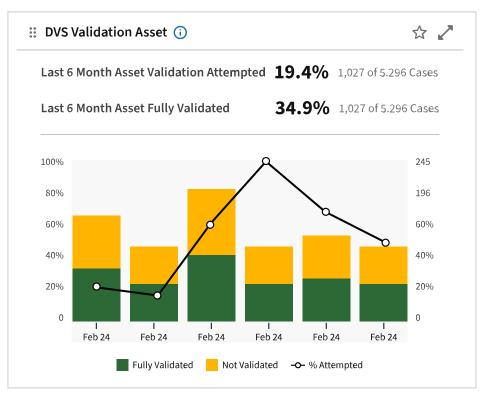


# Powerful new ways to analyze your data

Check progress toward your low-income purchase (LIP) delivery goals

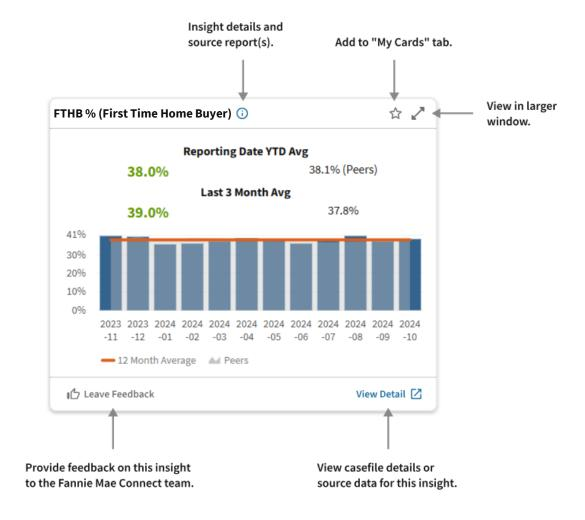


#### Discover areas for improvement in your validation processes



### Customize your dashboard for a quick view of your favorite insights

My Cards Underwriting	;	Pricing &	Executio	n I	.oan Delivery	Loan Servicing A
*** PRPH - Applications approv	/ed/eligi	ble			• 7	*** PRPH - Potential
	14					• •
31	10					13
	8					# of DU Cases that m
# of Cases Improved to Approved/Eligible because	6					receive improved
DU identified rent payment	254					months of asset data
history from VOA report (in the past 4 months)	4	_				received by DU in th
	2					weeks
Most Recent Submission:	0					Most Recent Submis
10/25/2024		90-120	60-90	30-60	< 30	10/21/2024



### Access these new insights in Fannie Mae Connect

Log in to your dashboard today.



Note: If you don't see the dashboard, contact your Corporate Administrator to request access to the Management Role or All Reports Role in Fannie Mae Connect.



